INSECT INVASIONS



Complex patterns of global spread in invasive insects: eco-evolutionary and management consequences

Jeff R. Garnas · Marie-Anne Auger-Rozenberg · Alain Roques · Cleo Bertelsmeier · Michael J. Wingfield · Davina L. Saccaggi · Helen E. Roy · Bernard Slippers

Received: 29 June 2015/Accepted: 13 October 2015/Published online: 26 February 2016 © Springer International Publishing Switzerland 2016

Abstract The advent of simple and affordable tools for molecular identification of novel insect invaders and assessment of population diversity has changed the face of invasion biology in recent years. The widespread application of these tools has brought with it an emerging understanding that patterns in biogeography, introduction history and subsequent movement and spread of many invasive alien insects are far more complex than previously thought. We reviewed the literature and found that for a number of invasive

Guest editors: Matthew P. Hill, Susana Clusella-Trullas, John S. Terblanche & David M. Richardson / Insect Invasions

Electronic supplementary material The online version of this article (doi:10.1007/s10530-016-1082-9) contains supplementary material, which is available to authorized users.

J. R. Garnas (☒) · M. J. Wingfield · B. Slippers Forestry and Agricultural Biotechnology Institute (FABI), University of Pretoria, Pretoria 0002, South Africa e-mail: jeff.garnas@fabi.up.ac.za

J. R. Garnas

Department of Zoology and Entomology, University of Pretoria, Pretoria 0002, South Africa

M.-A. Auger-Rozenberg · A. Roques UR633, Zoologie Forestière, INRA, 45075 Orléans, France

C. Bertelsmeier

Department of Ecology and Evolution, University of Lausanne, Bâtiment Biophore, 1015 Lausanne, Switzerland insects, there is strong and growing evidence that multiple introductions, complex global movement, and population admixture in the invaded range are commonplace. Additionally, historical paradigms related to species and strain identities and origins of common invaders are in many cases being challenged. This has major consequences for our understanding of basic biology and ecology of invasive insects and impacts quarantine, management and biocontrol programs. In addition, we found that founder effects rarely limit fitness in invasive insects and may benefit populations (by purging harmful alleles or increasing additive genetic variance). Also, while phenotypic plasticity appears important post-establishment, genetic diversity in invasive insects is often higher

D. L. Saccaggi

Plant Health Diagnostic Services, Department of Agriculture, Forestry and Fisheries (DAFF), Stellenbosch 7599, South Africa

H. E. Rov

NERC Centre for Ecology & Hydrology, Benson Lane, Crowmarsh Gifford, Wallingford OX10 8BB, UK

B. Slippers

Department of Genetics, University of Pretoria, Pretoria 0002, South Africa



than expected and increases over time via multiple introductions. Further, connectivity among disjunct regions of global invasive ranges is generally far higher than expected and is often asymmetric, with some populations contributing disproportionately to global spread. We argue that the role of connectivity in driving the ecology and evolution of introduced species with multiple invasive ranges has been historically underestimated and that such species are often best understood in a global context.

Keywords Admixture · Bridgehead effects · Invasion genetics · Invasive species management · Multiple introductions

Introduction

A fundamental problem in invasion biology has long been how to reconcile the likelihood of reduced genetic diversity via founder effects with invasive success across a range of habitats and niches in the short and long term. Once a central "paradox" of the discipline, researchers now understand that genetic diversity has been historically underestimated in many introduced species, while other invaders appear remarkably tolerant to genetic uniformity and may even benefit from periodic founder effects (Roman and Darling 2007). Considerable work in the past few decades has focused on understanding the role of phenotypic plasticity in invasion success, mechanisms of tolerance to low diversity and rapid evolution in introduced populations—all of which appear to be variously important in different systems to invasion success (Lee 2002; Dlugosch and Parker 2008; Whitney and Gabler 2008; Lawson Handley et al. 2011). There is also growing recognition that high levels of genetic diversity can be preserved during introduction and establishment (e.g., via high propagule number or multiple introductions) and that genetic diversity can increase over time since establishment, primarily due to subsequent introductions from the native or adventive range (Kolbe et al. 2007; Keller and Taylor 2010; Rius and Darling 2014; Gladieux et al. 2015). A new paradigm emerging from this work contends that global movement and spread for many invasive alien species (IAS) is rapid and often complex and that multiple introductions and migration among disjunct parts of the adventive range are common. Thus, apparently disparate populations across continents are effectively connected by gene flow at ecologically relevant time scales. Such patterns have important consequences from the perspective of the evolutionary biology of alien populations that researchers have only just begun to appreciate and explore. The implications for IAS policy and management are also likely to be profound.

IAS are a major threat to natural and managed ecosystems worldwide. The rate of accumulation of IAS continues to be very high in some parts of the world (Aukema et al. 2010) and to increase in others (Essl et al. 2015). Despite the laudable goal of prevention and/or eradication of IAS, this is a hugely difficult task, likely to be unsuccessful in the vast majority of cases. In most situations, managing invasive alien populations and controlling rates of spread are the only options (Pyšek and Richardson 2010). Effective management relies on a comprehensive understanding of ecological and evolutionary patterns in IAS. We argue that this can only be achieved by taking both a regional and global view that explicitly considers patterns of movement within and among regions in the context of adaptive evolutionary change.

The goals of this review are threefold. First, we present representative examples from the growing list of cases where global connectivity appears to be a plausible model for understanding invasive success. Second, we explore some of the potential consequences of rapid and complex patterns of spread and the concomitant mixing of potentially divergent genotypes on eco-evolutionary dynamics. Third, we examine the ways in which cryptic movement and complex spread may influence management in the future. We do not attempt to recapitulate findings of recent comprehensive reviews (Lee 2002; Dlugosch and Parker 2008; Le Roux and Wieczorek 2009; Lawson Handley et al. 2011; Rius and Darling 2014) but rather build on a growing body of theory and empirical evidence around globally distributed invaders to explore the potential fundamental shifts in our understanding of invasion biology.

Patterns of global insect movement

There is an accumulating number of examples where the global movements of IAS are characterized by (1) rapid spread from points of introduction via population growth and natural dispersal; (2) frequent jump



dispersal to uncolonized, noncontiguous areas; (3) multiple introductions from the native range; and (4) frequent exchange among disjunct invasive populations worldwide. In some cases, there is also evidence for back-introduction from invasive populations into the native range. The Sirex woodwasp, Sirex noctilio, provides an excellent example of such complexity. Since 1900, S. noctilio has invaded exotic Pinus plantations in Australasia, South America and Southern Africa and more recently (2005) into native and exotic Pinus stands in North America (Slippers et al. 2015). Original hypotheses based on limited data proposed a simple, stepwise route of introduction between countries in the Southern Hemisphere (Slippers et al. 2001). However, a recent comprehensive analysis using mitochondrial cytochrome oxidase I (COI) sequence and Simple Sequence Repeat (SSR) data, as well as various population genetic tools [including Approximate Bayesian Computation (ABC) analysis; Cornuet et al. 2008] revealed far greater complexity in patterns of global spread (Boissin et al. 2012). Two evolutionarily distinct lineages of the wasp have spread widely, one of which has a proximate origin in Europe while the origin of the other is unknown. These lineages co-occur in some regions including Chile and South Africa where they interbreed, resulting in admixture. Most regions appear to have received migrants from other invasive populations (e.g., South America from Europe, Australasia and a population of unknown origin; South Africa from South America and Australasia, etc.), creating complex population admixtures of different proximate sources, which may or may not represent distinct lineages (but that differ at neutral markers). Even North American populations, where the invasion was most recently reported, appear to have experienced introductions from at least two sources (Bergeron et al. 2011; Boissin et al. 2012; Castrillo et al. 2015). Interestingly, these analyses also suggest that Europe, where the wasp is native, has been invaded by a lineage of unknown origin, possibly via an invasive population in South America (Boissin et al. 2012).

The complex pattern of spread and mosaic of genetic mixing among invasive populations, as illustrated by the *S. noctilio* example, is by no means unique to that system. A quantitative review by Dlugosch and Parker (2008) of recent population genetic studies of plant, animal and fungal invasions concluded that while most invaders experience a loss

of diversity initially (i.e., years to decades postestablishment), diversity is often restored through multiple introductions, increased populations sizes (countering drift) and interconnectivity of populations, and sometimes can even exceed that of native source populations (e.g., Kolbe et al. 2004, 2007). Interestingly, Dlugosch and Parker (2008) found a U-shaped pattern in diversity loss over time; that is, reductions in allelic richness are most severe at intermediate time points post-introduction, perhaps suggesting the importance of drift over founder effects. A number of studies on invasive alien insect populations also support the generality of the pattern that diversity increases with time since introduction. For example, in an extensive review of medfly (Ceratitis capitata) studies, Malacrida et al. (2007) found that multiple introductions consistently contribute to the maintenance or enhancement of genetic diversity in this important global invader. Similar processes have been described in invasive populations of the Eucalyptus Bronze Bug, Thaumastocoris peregrinus (Nadel et al. 2009), Harlequin Ladybird, Harmonia axyridis (Lombaert et al. 2010; Roy et al. 2016), Red Tomato Spider Mite, Tetranychus evansi (Boubou et al. 2012), Eastern Subterranean Termite, Reticulitermes flavipes (Scaduto et al. 2012), mosquito Aedes japonicas japonicas (Zielke et al. 2014), and a number of other insect invaders (Table S1). The changing nature of invasive alien populations caused by multiple introductions over time highlights the need to periodically reassess diversity in such populations (something that is not currently being done routinely for most invasive populations), especially in light of the implications this can have for management, as discussed below.

Genetic diversity in invasive populations is not only linked to multiple introductions, but can also result from high propagule pressure, whether as a single event or as a result of sustained pressure over time. For example, Kerdelhué et al. (2014) showed that the original introduction of the Maritime Pine Blast Scale, *Matsucoccus feytaudi*, into southeastern France was comprised of a very large number of individuals. These introductions possibly occurred during World War II due to large-scale wood movement. Consequently, the genetic bottleneck in these original invasive populations appears to have been relatively weak. Similarly, though the invasion of *Drosophila subobscura* from Europe into South America was



initiated by only a few founders, the subsequent (serial) introductions into North America apparently involved a less severe bottleneck (Pascual et al. 2007). Low numbers of individuals arriving during the early phase of invasion do not necessarily result in invasion failure, however. For example, the recent colonization of Western Europe by the Asian hornet, *Vespa velutina nigrithorax*, was initiated by the arrival in France of a single multiply-mated female (Arca et al. 2015).

One of the outcomes of multiple introductions from the native range of invasive insects is that globally, populations of some invading pests can comprise two or more distinct lineages, or even cryptic species (Miura 2007). For example, in globally invasive populations of a Eucalyptus leaf weevil (Gonipterus spp.), at least three distinct species have been found with two species co-occurring in some regions without the knowledge of the practitioners managing the pest (Mapondera et al. 2012). Here an incorrect name, 'Gonipterus scutellatus', has been applied to the invasive pest for decades, becoming a serious impediment to management, including the selection of specific biocontrol agents and understanding of invasion patterns. Invasive mites too, most notably eriophyoids, have regularly been found to comprise multiple cryptic lineages and/or species (Carew et al. 2009; Skoracka et al. 2014) with closely related, morphologically indistinguishable but molecularly distinct forms that differ in important ecological characteristics (particularly host range; Skoracka et al. 2013), that co-occur in complex mosaics. The degree to which the cryptic species and/or lineages require more nuanced, targeted (or diversified) management strategies is largely unknown. Cryptic forms are at the very least a complicating factor for research and management. The Gonipterus and eriophyoid examples clearly illustrate how genetic tools can inform management but also highlight the desperate need for adequate taxonomic systems to describe this diversity. In many cases expertise to identify and describe cryptic species or distinct lineages using traditional tools simply does not exist. New ways to systematically characterize and/or name biological diversity that go beyond traditional taxonomic approaches will have to be explored, particularly with respect to microbes (Maddison et al. 2012), though also for insects.

Apart from the complications arising from the existence of different lineages in distinct parts of an

invader's range (e.g., if management must be customized), the uniting or reuniting of previously isolated populations or species can result in unique combinations of alleles via hybridization or admixture, which can further complicate management approaches. For example, the emergence of new genetic combinations resulting from uniting or reuniting separately evolving lineages has been shown for the Pine Processionary Moth, Thaumethopea pityocampa. While the moth was considered to have expanded naturally from southern Europe with global warming, its northward spread now appears to have been driven at least in part by long-distance transport by humans of potted pine trees. As a result, the northern front of the advancing distribution is characterized by genetic admixture combining genes of populations from different parts of Europe having different primary phenologies (Kerdelhué et al. 2015).

The existence of globally distributed species is not new, and in some cases appears to be largely independent of modern trade (i.e., in highly dispersive species with wide environmental tolerances, though cryptic species also commonly occur in these groups; Spellerberg and Sawyer 1999; Nelson 2002). Very clearly, however, global spread is very strongly influenced by the movement of our own species (e.g., Liebhold et al. 2012; Santini et al. 2013). Based on a recent spate of invasions of pests of agriculture, including forest plantations of pine and eucalypts (particular the latter), it appears that many invasive insects are reaching global status much more rapidly than before (Hurley et al. 2016; Roques et al. 2016). Species such as S. noctilio, Gonipterus spp. and Ctenarytaina eucalypti (among others) that escaped their respective native ranges in the late 1800s/early 1900s generally took between 50 and 100 years to reach truly global distributions (i.e., presence on all or most continents where hosts occur). Among more recently emerging invasive insects, several have achieved such distributions in little more than a decade or less. For example, Leptocybe invasa, a gall wasp on Eucalyptus, was first reported in Israel in 2000 (Mendel et al. 2004). At that time, this wasp was completely unknown, but by 2008 it had spread throughout the North and South America, southern and southeast Asia, the Mediterranean and Africa in what appeared to be a more or less stepwise fashion (Nugnes et al. 2015). L. invasa spread has been exceptionally rapid, but several other pests of



Eucalyptus (e.g., Glycaspis brimblecombei, Ophelimus maskelli and Thaumastocoris peregrinus) are currently spreading globally with similar pace. This phenomenon has been seen in a number of insects from diverse taxonomic lineages, as well as across hosts, herbivorous feeding guild, and life histories (Hurley et al. 2016). While some recently emerging pests that exhibit rapid spread could be specifically and idiosyncratically linked to pathways that permit it (Paine et al. 2010), Roques et al. (2016) showed that this faster spread constitutes a general phenomenon for invasive insects since the mid-1990s, for Europe at least.

There is widespread agreement that increasing global connectivity, in particular the growing volumes and rates of movement of goods and people, is the most important factor influencing the increase in the number of invasive insects and micro-organisms (Fisher et al. 2012; Garnas et al. 2012; Liebhold et al. 2012; Boyd et al. 2013; Santini et al. 2013; Roy et al. 2014). Garnas et al. (2012) highlight the complex interplay between factors that influence the global movement of pests, leading to the rapid attainment of global distributions and 'pest homogenization' on crop and forestry hosts. Apart from trade and the movement of people, these include: (1) the global homogenization of host species (e.g., Eucalyptus that is increasingly becoming a global fiber crop; Hurley et al. 2016); and (2) the positive feedback between global introduction and spread and subsequent invasion. This latter phenomenon, where invasive populations act as the source of further introductions, has been termed the "bridgehead effect" and is increasingly seen as an important driver of increasing rates of global invasive species.

The "bridgehead effect" was first described by Lombaert et al. (2010) in the context of the invasion of the Harlequin ladybird beetle (*H. axyridis*), where a highly fit invasive population in North America appears to have acted as a source from which further invasions into Europe, South America and Africa originated. This event was particularly noteworthy as it follows on many years where beetles reared and repeatedly released in multiple regions failed to establish and invade, and appears to have resulted from population admixture (Facon et al. 2011). This phenomenon—where one or more invasive populations serve as a source or hub for further global introduction—has also subsequently been described

for many other insects (see Table S1) and is evident in invasions of *S. noctilio*, *L. invasa* and other insects given to global spread. A particularly successful original invasion that serves as the source of subsequent invasions could be the result of an evolutionary shift in this population that increases its invasive ability. Alternatively, such patterns could be ascribed to a geographic or other advantage with respect to human movement and trade (Garnas et al. 2012). Understanding the processes that influence some populations to serve as sources of invasion while others not is an important objective of future studies of invasive insects.

The increased recognition of the complexity of invasion patterns in insects (and other organisms) has been driven in a large part by advances in the availability of more powerful molecular markers and analysis tools. In insects, mitochondrial COI sequence data have long been used to trace the origin of invasive populations. While useful and often very informative, this tool is also plagued by problems, such as poor amplification in some groups or the presence of nuclear mitochondrial pseudogenes (numts) that can cause an overestimation of diversity and otherwise confound phylogenetic relationships if not detected (Song et al. 2008; Haran et al. 2015). The ease with which modern sequencing platforms allow the development of SSR markers (Santana et al. 2009) as well as their power and repeatability for population genetic analysis, has led to a dramatic increase in the use of such approaches over the past decade. These same advances in sequencing technology are now also driving the increased use of single nucleotide polymorphisms (SNPs) as preferred markers, particularly at a whole genome or transcriptome level (Chown et al. 2014). These genomic approaches to population genetics not only vastly increase the power of the markers available to describe patterns of diversity, but also enable the study of the causes and consequence of invasion at a population genetic level. These tools have not yet been widely applied to invasive insects.

Apart from standard population genetic and phylogenetic tools that have long been used to characterize molecular data from invasive populations, clustering methods and likelihood-free ABC methods have in recent years made it possible to evaluate among and quantify key parameters of increasingly complex hypotheses about invasion routes, dubbed "scenarios" (Miura 2007; Estoup and Guillemaud 2010). Two such




tools that appear to be most widely used at present (together with traditional tools) are STRUCTURE (Pritchard et al. 2000) and DIYABC (Cornuet et al. 2008). In particular, DIYABC (as other model-based ABC programs) makes it possible to combine molecular marker data with data about invasion history, bottlenecks and historical population sizes. This allows for quantifying the relative probabilities of multiple complex scenarios in ways that were previously not possible (see Table S1 for recent applications of DIYABC). These tools are responsible for elucidating a number of the surprisingly complex invasion routes described above. Interpretation of results from analyses using STRUCTURE and ABC (among other tools) can be challenging, especially in the face of imperfect knowledge of introduction dates and incomplete and non-standardized sampling of some populations. Dlugosch and Parker (2008), however, point out that invasive populations are typically 'oversampled' and that in most cases the results should reflect a fairly accurate picture of the diversity and relations of at least invasive populations. There have also been some criticisms of ABC approaches on theoretical grounds that should be considered when using or interpreting these data (Robert et al. 2011).

Consequences of complex global movement of invasive species

The recognition that globally IAS are moving in complex ways, that the number of propagules per establishment event is often large, and that multiple introduction events are common (sometimes from disparate parts of the native or invasive range) has broad consequences for predicted evolutionary trajectories of IAS (Lee 2002; Dlugosch and Parker 2008; Wilson et al. 2009; Lawson Handley et al. 2011; Rius and Darling 2014). In this section we focus on the subset of invasive taxa that are adventive in at least two or three disjunct regions and thus are currently—or have the potential to become—globally distributed, and consider some of the consequences that such patterns might have on fitness, local adaptation and long-term invasiveness.

Rates of secondary transfer to new areas and migration between established populations increase with the size and dispersion of the global adventive population. Thus, with each novel establishment



Myriad direct and indirect effects of invasion have been elucidated by researchers since Elton (1958) or earlier and have been extensively reviewed (Liebhold et al. 1995; Parker et al. 1999). However, the influence of regional invasion on local and regional ecological and evolutionary dynamics as well as on global processes is perhaps less appreciated (Lee 2002; Lawson Handley et al. 2011). For example, the phenomenon that "invasion begets invasion" is well recognized, as reflected in emerging concepts such as the bridgehead effect (Lombaert et al. 2010). Some authors invoke rapid evolution in the adventive range (e.g., selection for dispersal, for association with human commerce or for other traits that enhance fitness) as a key driver of the elevated probability of subsequent transfer (Whitney and Gabler 2008). In some cases, this is surely true (Kolbe et al. 2007; Turgeon et al. 2011). However, it is important to recognize that these elevated rates are a property of global population size and distribution and do not require a specific mechanism to act when global connectivity exists.

The increased potential for movement among invaded regions brings with it a number of theoretical possibilities for the mixing of genotypes or for the sharing of acquired microbial associates and/or natural enemies. Very high rates of secondary transfer could have the effect of homogenizing populations and/or communities across the adventive range, but this



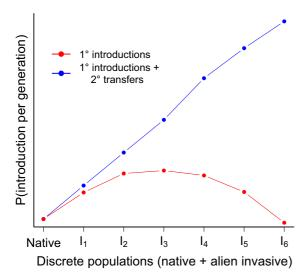


Fig. 1 Rates of transfer (P) to uninvaded regions (*red lines*) and to all regions irrespective of colonization status (*blue line*) based on simulation model employing a random transition matrix representing connectivity among region (n=20,000). Note that when once half of the regions are colonized, the probability of populations reaching uncolonized regions decreases (to zero) while actual rates of transfer (and therefore the potential for transfer of cryptic genotypes or forms) continues to increase. It is likely that quarantine efforts would be abandoned once all six uncolonized regions (I_1 – I_6) are invaded while the movement of individuals continues. R code available upon request

seems unlikely given that introduction and establishment are still low-probability, chance events. Empirical evidence likewise supports the existence of structure in the distribution of genotypes around the world for many systems, rather than a pattern of global panmixia (Sakai et al. 2001; Lombaert et al. 2010; Boissin et al. 2012 and other examples discussed above). Cases where haplotype diversity is low typically arise from rapid spread of a genotype rather than homogenization. Whether the creation of novel assemblages via admixture is an important driver of evolution (and perhaps of further rates and patterns of spread) or whether genotype mixing is simply an inevitable consequence of global invasiveness is a key question with both practical and theoretical considerations.

Admixture that brings together individuals and genes from different source populations in the invasive range is now considered to be a common phenomenon in invasive populations (Bossdorf et al. 2005; Wares et al. 2005; Rius and Darling 2014). However, understanding the importance of admixture

to evolution in the invasive range is not a simple matter. The proposed roles of admixture include promoting (1) genetic rescue of low diversity populations (e.g., those at risk due to inbreeding or drift); (2) adaptive evolution by increasing additive genetic variance; (3) the aggregation of favorable traits or gene combinations with possible effects on fitness; or (4) disrupting local adaptation or creating mosaics of maladaptation. Alternatively, admixture may have no direct effects on population fitness or may be confounded with correlated factors such as propagule pressure that are difficult to tease apart (Rius and Darling 2014). Finally, the effects of admixture may be positive, negative or neutral depending on ecological context, the existence and outcomes of rapid evolution in various parts of the invasive range, and/or by the stochastic sampling of alleles via the processes of both drift and secondary transmission. Some of the hypothetical consequences of elevated propagule pressure as well as different types of admixture are highlighted in Fig. 2.

The role of genetic diversity

The importance of genetic diversity to population success is so intuitive that it has become deeply ingrained in the scientific literature. This is despite myriad examples of widespread ecological success of species that are either exclusively asexual, parthenogenetic, or have experienced severe bottlenecks postintroduction into a new range (Roman and Darling 2007). Two broad truths about the role of genetic diversity and invasion success have emerged in the past decades, as described in various examples above. First, genetic diversity is not a prerequisite for the establishment or spread of invasive organisms (e.g., Keller and Waller 2002; Rius and Darling 2014; Arca et al. 2015). Second, many invasive populations exhibit high allelic diversity and are fully capable of rapid adaptive evolution in the adventive range (e.g., Kolbe et al. 2004, 2007; Lawson Handley et al. 2011).

Key mechanisms

The idea of diversity as a prerequisite for long-term population growth and viability takes a few different forms. First, there are direct effects on individual fitness. Genetic diversity reduces inbreeding



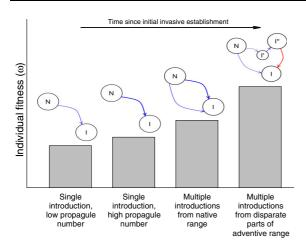


Fig. 2 Hypothetical consequences for mean individual fitness (ω) arising from common invasion scenarios. In these scenarios, the capacity for adaptive evolution in invasive populations is shown to increase (from left to right) with higher propagule number, where multiple introductions from the native range (N) result in simple admixture in an invasive range (I), and where admixture follows adaptive evolution in part of the global invasive range (I, I') and (I''). Of course, not all empirical examples conform to this paradigm, and there are many counter examples. Still, these ideas are pervasive in the literature and warrant additional testing. Though not strictly necessary, scenario complexity may tend to increase as function of time since initial invasive establishment, indicated by the black array.

depression, and in sexually reproducing individuals facilitates the purging of deleterious mutations and the decoupling of unfavorable gene combinations, particularly under bottlenecks of intermediate intensity (Gleman 2003). Recent observational and experimental evidence from the invasion of *H. axyridis* strongly suggests that moderate bottlenecks can positively affect invading populations, in part by increasing robustness to inbreeding (Facon et al. 2011). In contrast, levels of genetic diversity appeared to play little or no role in the success of at least five independent introductions of the Western Corn Rootworm from native North America into Europe (Ciosi et al. 2008). In this case multiple introductions from the same source pool have not resulted in admixture to date but have led to the continental co-occurrence of independent populations that are genetically distinct, most likely as a result of drift.

The second main argument in support of the importance of genetic diversity is that it enhances the capacity for adaptive evolution. Heritable genetic variation is required for adaptation to novel or

changing conditions, which has been shown to occur in a number of introduced species (Lee and Gelembiuk 2008; Whitney and Gabler 2008; Jones and Gomulkiewicz 2012; Zenni et al. 2014; Tanaka et al. 2015). Very often, IAS occupy a breadth of habitats and niches, in many cases across broad geographic ranges with divergent biotic and abiotic environments. Many authors have taken this pattern as implicit evidence that genetic diversity would at least benefit exotic invaders if not represent a requirement for medium- to long-term population success (Kolbe et al. 2004; Roman and Darling 2007). However, phenotypically plastic genotypes capable of coping with a variety of conditions have been shown to be crucial to invasiveness in many systems (Zepeda-Paulo et al. 2010; Barrett 2015). In fact, phenotypic plasticity itself once considered an impediment to adaptive evolution—can mask cryptic diversity and promote the emergence of novel traits, ultimately leading to an increase in heritable genetic variation and to population and/or species divergence or local adaptation (Hughes et al. 2008; Pfennig et al. 2010; Hughes 2012). Additionally, theoretical models demonstrate that genetic bottlenecks have the capacity to increase additive genetic variation in affected populationseither by "converting" epistatic into additive variation via the fixation of some alleles due to drift (Goodnight 1988) or by increasing the frequency of rare recessive alleles at loci where dominance effects occur (Robertson 1952; Willis and Orr 1993). While some studies are consistent with such predictions (Bryant and Meffert 1993; Saccheri et al. 2006), on the whole empirical evidence has been equivocal (van Heerwaarden et al. 2008; Jarvis et al. 2011; Dlugosch et al. 2015) and primarily derived from limited laboratory studies.

Genetic effects of population size and population growth

Invasive populations tend to be characterized by high population densities, rapid population growth, rapid spread and broad geographic extent. Theory predicts that population abundance and rates of expansion can themselves influence the rates of loss, maintenance and accrual of genetic diversity. For example, the total number of mutations per generation and neutral genetic diversity tend to scale linearly with population size (Dlugosch et al. 2015). However, the relationship



between rate of evolution and effective population size (N_e) is complex and difficult to predict in natural systems given the opposing processes of drift and selection. Theoretical and empirical studies tend to support a negative relationship between population size and rates of evolution (Lanfear et al. 2014), though population expansion or contraction can temporarily increase these rates if some mutations are adaptive (Charlesworth and Eyre-Walker 2007; Lanfear et al. 2014). Thus, as invasive populations increase rapidly post-establishment, rates of adaptive evolution may be elevated. However, this effect is likely to be ephemeral in the absence of population subdivision (which can allow small N_e to persist even as global population size increases). Population structure has been shown in a number of invasive insect species, especially in patchy environments (Villablanca et al. 1998), but its role as a driver of evolutionary change in rapidly spreading global invaders is far from established.

Genetic diversity and niche breadth

The idea of a positive relationship between niche breadth and genetic and/or phenotypic diversity has been around since at least Van Valen (1965). However, it has been notoriously difficult to establish generality with respect to this phenomenon. Steiner (1977) showed a moderate positive correlation between average heterozygosity in Hawaiian Drosophila species and host plant use (as well as elevation), though other authors have concluded that genetic diversity is more strongly associated with habitat or environmental heterogeneity (Pamilo 1988). In at least one case, that of the globally invasive Argentine ant (*Linepithema humile*), the loss of genetic diversity during invasion is cited as one of the key elements promoting ecological success (Starks 2003; Tsutsui et al. 2003). However, this phenomenon may be unique to social insects and therefore linked more to life history and patterns of polygyny than to diversity within invasive populations per se (Pedersen et al. 2006; Garnas et al. 2007).

Many species appear capable of occupying a range of habitats and climatic conditions despite single introductions of only a few individuals or propagules. For example, *Drosophila subobscura* populations in the New World are estimated to have originated from fewer than 15 individuals and have now spread to

cover over 15 degrees of latitude in both the Northern and Southern Hemispheres (Huey et al. 2000; Pascual et al. 2007; Balanyà et al. 2009). In this case, despite a strong bottleneck, there appears to have been strong selection for chromosomal inversion frequency and for wing size, both of which show a predictable latitudinal cline in the native range that has developed independently in both northern and southern introduced populations. While the *D. subobscura* example provides strong evidence of contemporary evolution in low-diversity introduced populations—indeed some of the fastest rates of trait evolution documented to date in natural populations—the strength of the cline is still considerably weaker than in native Europe. Whether this reflects some consequences of reduced diversity or simply the wider temperature range (and variability) experienced by flies across their European range, is not known. Additional chromosomal inversion types that correlate with climate regime are present in Europe but have not yet been introduced elsewhere. The idea that the arrival of one or more of these types could enhance adaptive potential is an intriguing possibility that cannot currently be tested.

Niche breadth may also expand in response to relaxed interspecific competition, which along with a loss of natural enemies may facilitate the occupation of a greater proportion of the fundamental niche. However, the question of whether more generalized populations are themselves more genetically variable has been elusive. There is a clear role for phenotypic plasticity and/or selection for a generalized genotype, particularly in recently introduced populations (Rius and Darling 2014). However, structured or diversified habitat use does appear to arise as population niche breadth increases (Bolnick et al. 2007), though the changes may or may not be heritable or even genetically based (but see Pfennig et al. 2010).

Success of clonal invaders

Asexual organisms often have superior capacity for colonization and rapid spread, owing at least in part to the ability of single individuals to start new populations, the absence of a need for mate finding, and the roughly twofold advantage in rates of population growth (Maynard Smith 1978). There is some evidence, however, that habitat stability (i.e., low levels of disturbance) and temporal instability (i.e., annual crops which must be re-invaded each growing season)



favor parthenogens (Hoffmann et al. 2008). For example, a study of sympatric sexual versus asexual populations of *Rhopalosiphum padi* (the bird cherryoat aphid) showed that the diversity of host plants utilized by the two forms differed significantly. Isotopic signatures of asexual populations strongly suggested feeding on C₄ host plants (represented only by maize in the region where the study was performed), whereas sexually reproducing individuals primarily fed on C₃ plants, likely utilizing a far greater diversity of grassland plants in the family Poaceae (Gilabert et al. 2014).

A disproportionate number of IAS exhibiting low genetic diversity are asexual, at least in aquatic systems (Roman and Darling 2007). Many insects, even those for which recombination is common in the native range, also show a tendency to switch to obligate or facultative parthenogenesis in introduced populations (Dybdahl and Kane 2005; Caron et al. 2014). Clonal lineages do exhibit some genetic variability, however, though inheritance and selection typically occur at the scale of the genome (rather than genes) in the absence of recombination. Most of this variation in asexual lineages probably derives from mutation, though gene duplication, chromosomal rearrangement and horizontal gene transfer (among other plausible mechanisms) can result in intraclone variability, including in insects (Lushai et al. 2003). In fact, evidence of within or among clone diversity in asexually reproducing organisms is accumulating. For example, Dybdahl and Kane (2005) found non-zero heritabilities in important life history traits in a parthenogenetic freshwater snail invader, though no evidence of local adaptation was detected (suggesting evolutionary potential but not necessarily that rapid evolution had occurred). The same study also reported evidence for phenotypic plasticity across elevations but no all-purpose genotype (Baker 1965), which according to the authors predicts a flat reaction norm landscape across habitats.

Whether or not the success of clonal invaders bears directly on the importance of genetic diversity and/or admixture in non-clonal invaders is an open question. In addition, there are contravening examples where sexual invaders appear to displace ecologically similar, asexual congeners (Auger-Rozenberg and Roques 2012). In the absence of horizontal gene transfer or occasional or cryptic sex, there is no direct effect of admixture in asexual organisms, as genomes do not

introgress. However, the concept of a true clonal population has received criticism in recent years due to high rates of intraclone variability, persistence of rare genotypes and strong evidence for adaptive evolution (Loxdale and Lushai 2003; Lushai et al. 2003). Numerous asexual pests, for example, have evolved resistance to insecticides, including the spotted alfalfa aphid, Therioaphis maculata in North America (Dickson 1962). Populations of this insect currently comprise numerous strains, including some with insecticide-resistance traits, despite apparently being derived from a small asexual founder population within a few generations (Lushai et al. 2003). In fact, intraclone selection in obligate parthenogens appears to be the norm across many groups, and in some cases may be strong (Vorburger 2006).

Admixture and interspecific hybridization

Among the factors with the potential to influence evolutionary trajectories in globally invasive populations, perhaps the one most likely to be strongly influenced by complexity in patterns of global spread is admixture. Admixture refers to the genomic mixing that results from the interbreeding of individuals from distinct source populations or lineages. Secondary contact outside the native range scales with the rate of transfer among regions along with the number of independent introductions outside the native range, both of which are strongly influenced by growing volumes of global trade. The importance of admixture has historical precedent too and has been well characterized with respect to the evolution of our own species. Reconstructions of intraspecific admixture throughout human pre-history strongly suggests that this has been common during range expansion and secondary migration in humans, and very likely was an important force favoring the sharing of favorable alleles and for adaptive evolution (Hellenthal et al. 2014). There is also growing evidence that interspecific admixture with Neanderthals was an important source of adaptive variation for skin phenotype, and perhaps other traits as well (Vernot and Akey 2014). Admixture has also been implicated in facilitating range expansion under conditions of both current and historical climate change in insects and other taxa (Petit et al. 2003; Krehenwinkel and Tautz 2013).

Understanding how admixture influences fitness, local adaptation and adaptive potential in invasive



species is not a simple task. First, multiple introductions are a logical requirement for admixture in the invasive range to occur (including for independently introduced lineages which come into contact via secondary spread). However, multiple introductions can have direct effects on spread potential via elevated propagule number, irrespective of source population identity or differentiation. Second, while short-term gains linked to heterosis—even if ultimately lost via backcrossing—can be an important mechanism for demographic rescue in small populations, such effects might be easily confused with longer term benefits linked to increased additive genetic variation (Rius and Darling 2014). Admixture arising from the arrival of novel alleles and gene combinations from secondary spread within and among regions can disrupt locally adapted populations via gene swamping (Verhoeven et al. 2011). Alternatively, admixture can increase genetic diversity and adaptive potential, or bring new "preadapted" traits with consequences for fitness to established populations. In one case—that of H. axyridis—admixture is credited as a principal cause in the creation of a bridgehead population in eastern North America, which then exported individuals with increased fitness and propensity to invade to Europe and perhaps beyond (Lombaert et al. 2010). A follow-up laboratory study showed that key life history traits were changed in favor of higher fitness in experimental crosses designed to recreate observed admixture (between the North American and biocontrol strains; Turgeon et al. 2011). In the majority of cases where admixture is implicated, however, little evidence exists that the mixing of genotypes has had serious impacts on global invasiveness (Chapple et al. 2013; Rius and Darling 2014). In addition, several of the studies that have detected positive effects of admixture attribute these to short-term heterotic effects rather than gains in additive genetic variation (Keller and Taylor 2010; Keller et al. 2014), though this can still have important long-term consequences.

Resource use and genetic diversity in insects

From the perspective of management of invasive pests, particularly those under intensive management such as in forestry or agricultural landscapes, a positive correlation between admixture and invasiveness is not the only way in which admixture could influence relevant dynamics. To the degree that admixture enhances fitness (e.g., via local adaptation or the acquisition of favorable life history traits), impacts equilibrium abundances and/or increases the propensity for outbreak dynamics, such mixing could be very important. Perhaps more relevant in such systems, however, is how admixture might influence either host range or the capacity for adaptation to mitigation strategies themselves. For example, the importation of insecticide-resistance alleles has occurred via secondary transfer in the peach potato aphid and has had major consequences for growers in affected regions (Margaritopoulos et al. 2009).

Biotypes and cryptic species

The increasingly widespread use of molecular tools for species identification and the exploration of population substructure has led to major increases in the identification of cryptic species and/or biotypes (Lawson Handley 2015). Biotypes are generally considered to be population or lineages within a species that differ in key traits. Often, biotypes are asexual lineages and can differ in host preference (host races), geography (geographic races) or other aspects of life history, ecology or morphology. In addition to differentiation in host (plant or insect) use, differences in phenology among distinct types appear important to maintaining separation. There are several examples of the arrival of a genotype or species that is morphologically similar to individuals in an already invaded area that has resulted in additional damage, increased niche breadth, or that has confounded management (Perring 2001; Saltonstall 2002; Peccoud et al. 2008; Garnas et al. 2012; Mapondera et al. 2012; Wenger and Michel 2013; Shadmany et al. 2015). For example, distinct host races of the pea aphid (Acyrthosiphon pisum) feeding on pea and broad bean, alfalfa and red clover in Chile are descended from biotypes in Europe (rather than evolving in situ; Peccoud et al. 2008). Thus it seems likely that multiple introductions of host-adapted biotypes are responsible for the broad host range of this species rather than in situ evolution in the invasive range. Similarly, some species of the wheat curl mite ("Aceria tosichella complex") are widely distributed with broad host range while others



are restricted and specialized (Carew et al. 2009; Skoracka et al. 2013, 2014). Other co-introduced lineages (e.g., *S. noctilio*, *T. peregrinus*) do not appear to differ markedly in host range, though more subtle differences in preference cannot be excluded. Establishing the generality of biotype-specific host use in invasive insects has major implications for quarantine and pest management.

Community sharing and symbiont transfer

The Enemy Release Hypothesis is a central and wellsupported (if partial) explanation of the success of invasive species (Roy and Lawson Handley 2012; Heger and Jeschke 2014). However, when individuals from distinct source populations or lineages come together, they rarely come alone. Invasive insects, for example, bring with them a suite of obligate and facultative symbionts, including mutualists, parasites and commensals, some of which can have important effects on fitness (Dillon and Dillon 2004; Moran 2007). In addition, there is growing evidence of symbiont switching in novel communities (Werren et al. 2008; Taerum et al. 2013). For example, increased performance and the production of female-biased offspring in Rickettsia-infected whiteflies (Bemisi tabaci) provide a strong case for the role of a facultative endosymbiont in the insect's invasion in California (Himler et al. 2011; Lawson Handley et al. 2011). Fungal symbionts once thought to be obligately associated with specific hosts have also been seen to change in invasive populations. Populations of native Sirex nigricornis in North America now regularly carry Amylostereum areolatum, a fungal symbiont carried and putatively introduced—by the invasive S. noctilio, and vice versa with the A. chailletii symbiont of S. nigricornis (Hajek et al. 2013; Olatinwo et al. 2013; Wooding et al. 2013). The fitness consequences of this switch are not yet known, but what is clear is that secondary transfer of North American populations of S. noctilio now carries additional risk. Given the ubiquitous associations between insects and microbes, the cointroduction and/or novel acquisition of microbial associates by invasive insects may be quite common, with impacts that are typically subtle or at least overlooked. There are cases, however, where novel associations acquired in a non-native range can have truly devastating consequences (Hulcr and Dunn 2011; Wingfield et al. 2016).



Implications of complex movement patterns for management

Quarantine and control

Controlling the movement of harmful or invasive species is an incredibly complex task. Even for known pests, restricting pathways and/or maintaining effective quarantine requires constant vigilance as well as cooperation from all relevant trade partners. Agreements such as those under the International Plant Protection Convention (IPPC) aim to establish standards to ensure fairness and technical soundness of trade control measures, but competing interests, the economic benefits of free trade and the sheer volume of global shipping and transport make the prevention of primary or secondary pest establishment a daunting task (Mumford 2002; Saccaggi et al. 2016). Application of phytosanitary measures under these protocols, container inspection, and post-harvest treatments (e.g., irradiation, heat, methyl bromide treatment, or exposure to high CO₂ or low O₂ concentrations) are often expensive and/or inadequately applied, variably effective and inconsistently enforced (Liebhold et al. 2012; Haack et al. 2014; Roy et al. 2014; Eschen et al. 2015). Still, programs aimed at maintaining pest-free zones (PFZs) have been successful in some cases, such as for the medfly in Chile where consistent monitoring and regular eradication efforts have prevented populations from gaining a foothold since 1982 (Follett and Neven 2006).

Given the difficulties of maintaining a PFZ or of preventing the establishment of known and unknown pests alike, it is not surprising that managing genotype or provenance-specific movement of established pests receives very little consideration. Once a pest has become firmly established, maintaining quarantine import restrictions is likely to be complicated by fair trade regulations (Mumford 2002). The one exception is for species where clear biotypes or strains can be identified, though this is the case for only a small subset of species. The arrival of new biotypes of the pea aphid to Chile increased the host range of the insect considerably, with major economic effect (Caron et al. 2014).

So what of the knowledge that admixture, at least under certain circumstances, can influence invasiveness or the capacity for adaptive evolution in introduced populations? In the face of massive economic forces promoting free trade, it is unlikely that a purist strategy (such as banning or severely restricting trade among regions with different genotypes of the same pest) is feasible or even desirable. However, in a number of cases, ongoing vigilance may have prevented the movement of genotypes, biotypes or key symbionts, potentially avoiding further catastrophic effects of invasion. We advocate increased consideration of genetic and microbial diversity when implementing quarantine or the regulation of movement of globally established pests. It is critical for governments and regulatory agencies to recognize that the probability of movement of individuals increases significantly with global population size and with each region that is invaded. This is probably reasonably accepted with respect to the likelihood of new colonization events. However, greater recognition is needed that rates of secondary transfer increase and remain high even once a pest attains a global distribution (Fig. 1). This can have dramatic consequences for evolutionary trajectories, and the long-term efficacy of control methods is underappreciated at best.

Prospects for the future

Molecular tools have powerful potential for detecting the spread of pests and pathogens, but there are many challenges (Armstrong and Ball 2005; Bohmann et al. 2014; Chown et al. 2014; Lawson Handley 2015). Environmental sampling, for example, is already being used to track the movement and spread of aquatic invaders via the detection of invader DNA rather than the species themselves (Jerde et al. 2011). Bulk screening of insect or microbial samples using massively parallel barcoding approaches could potentially be used to flag known invaders at ports of entry. Current limitations linked to cost, time and the availability of comprehensive barcoding databases of known pests present significant difficulties. However, there is little doubt that such technical barriers could be overcome with time and sufficient effort. In fact, there is scope for considerable automation of such screening, which would clearly be necessary given the volumes of trade in question. While at their core, inspection-based methods require a "blacklisting" philosophy where known pests are denied, such lists could be expanded to incorporate aspects of population-level diversity in the context of the known distribution of genotypes. In addition, enhanced databases together with advanced clustering algorithms should allow the flagging of species that are phylogenetically related to known invaders. Potentially harmful symbionts could also be readily detected in this way.

Conclusions

In this paper we examine and reflect on the growing evidence of complex patterns of global movement of a number of important invasive pests. One consequence of this complexity is widespread admixture and a general increase in genetic diversity over time. While the consequences of these patterns are not always clear, there is evidence that mixing of divergent lineages contributes to rapid evolution and to invasiveness and may seriously complicate management efforts. There are currently few, if any, effective mechanisms in place to systematically track genetic and evolutionary changes in populations at regional, national or international scale. There appears to be even less action with regard to policy to mitigate secondary spread between invaded regions despite clear evidence of its importance. Inclusion of such considerations within risk assessment protocols would be a first step. The patterns and consequences highlighted in this paper will hopefully contribute to an urgent call for efforts to address these shortcomings.

Acknowledgments The Tree Protection Cooperative Programme (TPCP), the National Research Foundation (NRF) and the Department of Trade and Industry (DTI) of South Africa are acknowledged for their financial support. This paper had its origin at a workshop on "Drivers, impacts, mechanisms and adaptation in insect invasions" hosted by the DST-NRF Centre of Excellence for Invasion Biology in Stellenbosch, South Africa, in November 2014. Additional financial support was provided by HortGro, the National Research Foundation of South Africa, Stellenbosch University, and SubTrop.

References

Arca M, Mougel F, Guillemaud T, Dupas S, Rome Q, Perrard A, Muller F, Fossoud A, Capdevielle-Dulac C, Torres-Leguizamon M, Chen XX, Tan JL, Jung C, Villemant C, Arnold G, Silvain JF (2015) Reconstructing the invasion and the demographic history of the yellow-legged hornet, *Vespa velutina*, in Europe. Biol Invasions. doi:10.1007/s10530-015-0880-9

Armstrong KF, Ball SL (2005) DNA barcodes for biosecurity: invasive species identification. Proc R Soc Lond [Biol] 360:1813–1823



Auger-Rozenberg MA, Roques A (2012) Seed wasp invasions promoted by unregulated seed trade affect vegetal and animal biodiversity. Integr Zool 7:228–246

- Aukema JE, Mccullough DG, Von Holle B, Liebhold A, Britton K, Frankel SJ (2010) Historical accumulation of non-indigenous forest pests in the continental United States. Bioscience 60:886–897
- Baker HG (1965) Characteristics and modes of origin of weeds.
 In: Baker HG, Stebbins GL (eds) The genetics of colonizing species. Academic Press, New York, pp 147–168
- Balanyà J, Huey RB, Gilchrist GW, Serra L (2009) The chromosomal polymorphism of *Drosophila subobscura*: a microevolutionary weapon to monitor global change. Heredity 103:364–367
- Barrett S (2015) Foundations of invasion genetics: the Baker and Stebbins legacy. Mol Ecol 24:1927–1941
- Bergeron M-J, Leal I, Foord B, Ross G, Davis C, Slippers B, de Groot P, Hamelin RC (2011) Putative origin of clonal lineages of *Amylostereum areolatum*, the fungal symbiont associated with *Sirex noctilio*, retrieved from *Pinus sylvestris*, in eastern Canada. Fungal Biol 115:750–758
- Bohmann K, Evans A, Gilbert MTP, Carvalho GR, Creer S, Knapp M, Yu DW, de Bruyn M (2014) Environmental DNA for wildlife biology and biodiversity monitoring. Trends Ecol Evol 29:358–367
- Boissin E, Hurley B, Wingfield MJ, Vasaitis R, Stenlid J, Davis C, De Groot P, Ahumada R, Carnegie A, Goldarazena A, Klasmer P, Wermelinger B, Slippers B (2012) Retracing the routes of introduction of invasive species: the case of the Sirex noctilio woodwasp. Mol Ecol 21:5728–5744
- Bolnick DI, Svanback R, Araujo MS, Persson L (2007) Comparative support for the niche variation hypothesis that more generalized populations also are more heterogeneous. Proc Natl Acad Sci USA 104:10075–10079
- Bossdorf O, Auge H, Lafuma L, Rogers WE, Siemann E, Prati D (2005) Phenotypic and genetic differentiation between native and introduced plant populations. Oecologia 144:1–11
- Boubou A, Migeon A, Roderick GK, Auger P, Cornuet J-M, Magalhaes S, Navajas M (2012) Test of colonisation scenarios reveals complex invasion history of the Red Tomato Spider Mite *Tetranychus evansi*. PLoS ONE 7:e35601
- Boyd IL, Freer-Smith PH, Gilligan CA, Godfray HC (2013) The consequence of tree pests and diseases for ecosystem services. Science 342:1235773
- Bryant EH, Meffert LM (1993) The effect of serial founder-flush cycles on quantitative genetic variation in the housefly. Heredity 70:122–129
- Carew M, Schiffer M, Umina P, Weeks A, Hoffmann A (2009) Molecular markers indicate that the wheat curl mite, Aceria tosichella Keifer, may represent a species complex in Australia. Bull Entomol Res 99:479–486
- Caron V, Ede FJ, Sunnucks P (2014) Unravelling the paradox of loss of genetic variation during invasion: superclones may explain the success of a clonal invader. PLoS ONE 9:e97744
- Castrillo LA, Hajek AE, Pajares JA, Thomsen IM, Csóka G, Kenaley SC, Kepler RM, Zamora P, Angeli S (2015) Multilocus genotyping of Amylostereum spp. associated with Sirex noctilio and other woodwasps from Europe

- reveal clonal lineage introduced to the US. Fungal Biol. doi:10.1016/j.funbio.2015.03.004
- Chapple DG, Miller KA, Kraus F, Thompson MB (2013)
 Divergent introduction histories among invasive populations of the delicate skink (*Lampropholis delicata*): has the importance of genetic admixture in the success of biological invasions been overemphasized? Divers Distrib 19:134–146
- Charlesworth J, Eyre-Walker A (2007) The other side of the nearly neutral theory, evidence of slightly advantageous back-mutations. Proc Natl Acad Sci USA 104:16992– 16997
- Chown SL, Hodgins KA, Griffin PC, Oakeshott JG, Byrne M, Hoffmann AA (2014) Biological invasions, climate change and genomics. Evol Appl 8:23–46
- Ciosi M, Miller NJ, Kim KS, Giordano R, Estoup A, Guillemaud T (2008) Invasion of Europe by the western corn rootworm, *Diabrotica virgifera virgifera*: multiple transatlantic introductions with various reductions of genetic diversity. Mol Ecol 17:3614–3627
- Cornuet J-M, Santos F, Beaumont MA, Robert CP, Marin J-M, Balding DJ, Guillemaud T, Estoup A (2008) Inferring population history with DIY ABC: a user-friendly approach to approximate Bayesian computation. Bioinformatics 24:2713–2719
- Dickson R (1962) Development of the spotted alfalfa aphid population in North America. Internationaler Kongress für Entomologie, Vienna 1960, pp 26–28
- Dillon RJ, Dillon VM (2004) The gut bacteria of insects: nonpathogenic interactions. Annu Rev Entomol 49:71–92
- Dlugosch KM, Parker IM (2008) Founding events in species invasions: genetic variation, adaptive evolution, and the role of multiple introductions. Mol Ecol 17:431–449
- Dlugosch KM, Anderson SR, Braasch J, Cang FA, Gillette HD (2015) The devil is in the details: genetic variation in introduced populations and its contributions to invasion. Mol Ecol 24:2095–2111
- Dybdahl M, Kane S (2005) Adaptation vs. phenotypic plasticity in the success of a clonal invader. Ecol 86:1592–1601
- Elton C (1958) The ecology of invasions by animals and plants. University of Chicago Press, Chicago
- Eschen R, Britton K, Brockerhoff E, Burgess T, Dalley V, Epanchin-Niell RS, Gupta K, Hardy G, Huang Y, Kenis M, Kimani E, Li HM, Olsen S, Ormrod R, Otieno W, Sadof C, Tadeu E, Theyse M (2015) International variation in phytosanitary legislation and regulations governing importation of plants for planting. Environ Sci Pol 51:228–237
- Essl F, Bacher S, Blackburn TM, Booy O, Brundu G, Brunel S, Cardoso A-C, Eschen R, Gallardo B, Galil B, García-Berthou E, Genovesi P, Groom Q, Harrower C, Hulme PE, Katsanevakis S, Kenis M, Kühn I, Kumschick S, Martinou AF, Nentwig W, O'Flynn C, Pagad S, Pergl J, Pyšek P, Rabitsch W, Richardson DM, Roques A, Roy HE, Scalera R, Schindler S, Seebens H, Vanderhoeven S, Vilà M, Wilson JRU, Zenetos A, Jeschke JM (2015) Crossing frontiers in tackling pathways of biological invasions. Bioscience 65:769–782
- Estoup A, Guillemaud T (2010) Reconstructing routes of invasion using genetic data: why, how and so what? Mol Ecol 19:4113–4130



- Facon B, Hufbauer RA, Tayeh A, Loiseau A, Lombaert E, Vitalis R, Guillemaud T, Lundgren JG, Estoup A (2011) Inbreeding depression is purged in the invasive insect Harmonia axyridis. Curr Biol 21:424–427
- Fisher MC, Briggs CJ, Brownstein JS, Madoff LC, McCraw SL, Gurr SJ (2012) Emerging fungal threats to animal, plant and ecosystem health. Nature 484:186–194
- Follett PA, Neven LG (2006) Current trends in quarantine entomology. Annu Rev Entomol 51:359–385
- Garnas JR, Drummond FA, Groden E (2007) Intercolony aggression within and among local populations of the invasive ant, *Myrmica rubra* (Hymenoptera: Formicidae), in coastal Maine. Environ Entomol 36:105–113
- Garnas JR, Hurley BP, Slippers B, Wingfield MJ (2012) Biological control of forest plantation pests in an interconnected world requires greater international focus. Int J Pest Manag 58:211–223
- Gilabert A, Simon J-C, Dedryver C-A, Plantegenest M (2014) Do ecological niches differ between sexual and asexual lineages of an aphid species? Evol Ecol 28:1095–1104
- Gladieux P, Feurtey A, Hood ME, Snirc A, Clavel J, Dutech C, Roy M, Giraud T (2015) The population biology of fungal invasions. Mol Ecol 24:1969–1986
- Gleman S (2003) How are deleterious mutations purged? Drift versus random mating. Evolution 57:2678–2687
- Goodnight CJ (1988) Epistasis and the effect of founder events on the additive genetic variance. Evolution 42:441–454
- Haack RA, Britton KO, Brockerhoff EG, Cavey JF, Garrett LJ, Kimberley M, Lowenstein F, Nuding A, Olson LJ, Turner J, Vasilaky KN (2014) Effectiveness of the International Phytosanitary Standard ISPM No. 15 on reducing wood borer infestation rates in wood packaging material entering the United States. PLoS ONE 9:e96611
- Hajek AE, Nielsen C, Kepler RM, Long SJ, Castrillo L (2013) Fidelity among *Sirex* woodwasps and their fungal symbionts. Microb Ecol 65:753–762
- Haran J, Koutroumpa F, Magnoux E, Roques A, Roux G (2015) Ghost mtDNA haplotypes generated by fortuitous NUMTs can deeply disturb infra-specific genetic diversity and phylogeographic pattern. J Zool Syst Evol Res 53:109–115
- Heger T, Jeschke JM (2014) The enemy release hypothesis as a hierarchy of hypotheses. Oikos 123:741–750
- Hellenthal G, Busby GB, Band G, Wilson JF, Capelli C, Falush D, Myers S (2014) A genetic atlas of human admixture history. Science 343:747–751
- Himler AG, Adachi-Hagimori T, Bergen JE, Kozuch A, Kelly SE, Tabashnik BE, Chiel E, Duckworth VE, Dennehy TJ, Zchori-Fein E, Hunter MS (2011) Rapid spread of a bacterial symbiont in an invasive whitefly is driven by fitness benefits and female bias. Science 332:254–256
- Hoffmann AA, Reynolds KT, Nash MA, Weeks AR (2008) A high incidence of parthenogenesis in agricultural pests. Proc R Soc Lond [Biol] 275:2473–2481
- Huey RB, Gilchrist GW, Carlson ML, Berrigan D, Serra L (2000) Rapid evolution of a geographic cline in size in an introduced fly. Science 287:308–309
- Hughes AL (2012) Evolution of adaptive phenotypic traits without positive Darwinian selection. Heredity 108:347–353
- Hughes AR, Inouye BD, Johnson MTJ, Underwood N, Vellend M (2008) Ecological consequences of genetic diversity. Ecol Lett 11:609–623

- Hulcr J, Dunn RR (2011) The sudden emergence of pathogenicity in insect-fungus symbioses threatens naive forest ecosystems. Proc R Soc Lond [Biol] 278:2866–2873
- Hurley BP, Garnas J, Wingfield MJ, Branco M, Richardson DM, Slippers B (2016) Increasing numbers and intercontinental spread of invasive insects on eucalypts. Biol Invasions. doi:10.1007/s10530-016-1081-x
- Jarvis JP, Cropp SN, Vaughn TT, Pletscher LS, King-Ellison K, Adams-Hunt E, Erickson C, Cheverud JM (2011) The effect of a population bottleneck on the evolution of genetic variance/covariance structure. J Evol Biol 24: 2139–2152
- Jerde JL, Mahon AR, Chadderton WL, Lodge DM (2011) "Sight-unseen" detection of rare aquatic species using environmental DNA. Conserv Lett 4:150–157
- Jones EI, Gomulkiewicz R (2012) Biotic interactions, rapid evolution, and the establishment of introduced species. Am Nat 179:E28–E36
- Keller SR, Taylor DR (2010) Genomic admixture increases fitness during a biological invasion. J Evol Biol 23:1720–1731
- Keller LF, Waller DM (2002) Inbreeding effects in wild populations. Trends Ecol Evol 17:230–241
- Keller SR, Fields PD, Berardi AE, Taylor DR (2014) Recent admixture generates heterozygosity-fitness correlations during the range expansion of an invading species. J Evol Biol 27:616–627
- Kerdelhué C, Boivin T, Burban C (2014) Contrasted invasion processes imprint the genetic structure of an invasive scale insect across southern Europe. Heredity 113:390–400
- Kerdelhué C, Battisti A, Burban C, Branco M, Cassel-Lundhagen A, İpekdal K, Larsson S, Lopez-Vaamonde C, Magnoux E, Mateus E, Mendel Z, Negrisolo E, Paiva M-R, Pivotto ID, Rocha S, Ronnås C, Roques A, Rossi J-P, Rousselet J, Salvato P, Santos H, Simonato M, Zane L (2015) Genetic diversity and structure at different spatial scales in the processionary moths. In: Roques A (ed) Processionary moths and climate change: an update. Springer, Dordrecht, pp 163–226
- Kolbe JJ, Glor RE, Schettino L, Lara AC, Larson A, Losos JB (2004) Genetic variation increases during biological invasion by a Cuban lizard. Nature 431:177–181
- Kolbe JJ, Larson A, Losos JB (2007) Differential admixture shapes morphological variation among invasive populations of the lizard *Anolis sagrei*. Mol Ecol 16:1579–1591
- Krehenwinkel H, Tautz D (2013) Northern range expansion of European populations of the wasp spider *Argiope bruennichi* is associated with global warming-correlated genetic admixture and population-specific temperature adaptations. Mol Ecol 22:2232–2248
- Lanfear R, Kokko H, Eyre-Walker A (2014) Population size and the rate of evolution. Trends Ecol Evol 29:33–41
- Lawson Handley LJ (2015) How will the 'molecular revolution' contribute to biological recording? Biol J Linn Soc 115:750–766
- Lawson Handley LJ, Estoup A, Evans DM, Thomas CE, Lombaert E, Facon B, Aebi A, Roy HE (2011) Ecological genetics of invasive alien species. Biocontrol 56:409–428
- Le Roux J, Wieczorek A (2009) Molecular systematics and population genetics of biological invasions: towards a better understanding of invasive species management. Ann Appl Biol 154:1–17



- Lee CE (2002) Evolutionary genetics of invasive species. Trends Ecol Evol 17:386–391
- Lee C, Gelembiuk G (2008) Evolutionary origins of invasive populations. Evol Appl 1:427–448
- Liebhold AM, Macdonald W, Bergdahl D, Mastro VC (1995) Invasion by exotic forest pests: a threat to forest ecosystems. For Sci 41:1–49
- Liebhold AM, Brockerhoff EG, Garrett LJ, Parke JL, Britton KO (2012) Live plant imports: the major pathway for forest insect and pathogen invasions of the US. Frontiers Ecol Environ 10:135–143
- Lombaert E, Guillemaud T, Cornuet J-M, Malausa T, Facon B, Estoup A (2010) Bridgehead effect in the worldwide invasion of the biocontrol Harlequin ladybird. PLoS ONE 5:e9743
- Loxdale H, Lushai G (2003) Rapid changes in clonal lines: the death of a 'sacred cow'. Biol J Linn Soc 79:3–16
- Lushai G, Loxdale HD, Allen JA (2003) The dynamic clonal genome and its adaptive potential. Biol J Linn Soc 79:193–208
- Maddison DR, Guralnick R, Hill A, Reysenbach AL, McDade LA (2012) Ramping up biodiversity discovery via online quantum contributions. Trends Ecol Evol 27:72–77
- Malacrida AR, Gomulski LM, Bonizzoni M, Bertin S, Gasperi G, Gugliclmino CR (2007) Globalization and fruitfly invasion and expansion: the medfly paradigm. Genetica 131:1–9
- Mapondera TS, Burgess T, Matsuki M, Oberprieler RG (2012) Identification and molecular phylogenetics of the cryptic species of the *Gonipterus scutellatus* complex (Coleoptera: Curculionidae: Gonipterini). Aust J Entomol 51:175–188
- Margaritopoulos JT, Kasprowicz L, Malloch GL, Fenton B (2009) Tracking the global dispersal of a cosmopolitan insect pest, the peach potato aphid. BMC Ecol 9:13
- Maynard Smith J (1978) The evolution of sex. Cambridge University Press, Cambridge
- Mendel Z, Protasov A, Fisher N, La Salle J (2004) Taxonomy and biology of *Leptocybe invasa* gen. & sp. n. (Hymenoptera: Eulophidae), an invasive gall inducer on *Eucalyptus*. Austral J Entomol 43:101–113
- Miura O (2007) Molecular genetic approaches to elucidate the ecological and evolutionary issues associated with biological invasions. Ecol Res 22:876–883
- Moran N (2007) Symbiosis as an adaptive process and source of phenotypic complexity. PNAS 104:8627–8633
- Mumford JD (2002) Economic issues related to quarantine in international trade. Eur Rev Agric Econ 29:329–348
- Nadel R, Slippers B, Scholes M, Lawson S, Noack A, Wilcken C, Bouvet J, Wingfield MJ (2009) DNA bar-coding reveals source and patterns of *Thaumastocoris peregrinus* invasions in South Africa and South America. Biol Invasions 12:1067–1077
- Nelson DR (2002) Current status of the Tardigrada: evolution and ecology. Integr Comp Biol 42:652–659
- Nugnes F, Gebiola M, Monti MM, Gualtieri L, Giorgini M, Wang J, Bernardo U (2015) Genetic diversity of the invasive gall wasp *Leptocybe invasa* (Hymenoptera: Eulophidae) and of its *Rickettsia* endosymbiont, and associated sex-ratio differences. PLoS ONE 10:e0124660
- Olatinwo R, Allison J, Meeker J, Johnson W, Streett D, Aime MC, Carlton C (2013) Detection and identification of

- Amylostereum areolatum (Russulales: Amylostereaceae) in the mycangia of *Sirex nigricornis* (Hymenoptera: Siricidae) in Central Louisiana. Environ Entomol 42:1246–1256
- Paine TD, Jocelyn GM, Daane KM (2010) Accumulation of pest insects on *Eucalyptus* in California: random process or smoking gun? J Econom Entomol 103:1943–1949
- Pamilo P (1988) Genetic variation in heterogeneous environments. Ann Zool Fenn 25:99–106
- Parker I, Simberloff D, Lonsdale W, Goodell K, Wonham M, Kareiva P, Williamson M, von Holle B, Moyle P, Byers J (1999) Impact: toward a framework for understanding the ecological effects of invaders. Biol Invasions 1:3–19
- Pascual M, Chapuis MP, Mestres F, Balanya J, Huey RB, Gilchrist GW, Serra L, Estoup A (2007) Introduction history of *Drosophila subobscura* in the new world: a microsatellite-based survey using ABC methods. Mol Ecol 16:3069–3083
- Peccoud J, Figueroa CC, Silva AX, Ramirez CC, Mieuzet L, Bonhomme J, Stoeckel S, Plantegenest M, Simon JC (2008) Host range expansion of an introduced insect pest through multiple colonizations of specialized clones. Mol Ecol 17:4608–4618
- Pedersen JS, Krieger MJB, Vogel V, Giraud T, Keller L (2006) Native supercolonies of unrelated individuals in the invasive Argentine ant. Evolution 60:782–791
- Perring TM (2001) The *Bemisia tabaci* species complex. Crop Protect 20:725–737
- Petit R, Aguinagalde I, de Beaulieu J, Bittkau C, Brewer S, Cheddadi R, Ennos R, Fineschi S, Grivet D, Lascoux M, Mohanty A, Muller-Starck G, Demesure-Musch B, Palme A, Martin J, Rendell S, Vendramin G (2003) Glacial refugia: hotspots but not melting pots of genetic diversity. Science 300:1563–1565
- Pfennig DW, Wund MA, Snell-Rood EC, Cruickshank T, Schlichting CD, Moczek AP (2010) Phenotypic plasticity's impacts on diversification and speciation. Trends Ecol Evol 25:459–467
- Pritchard JK, Stephens M, Donnelly P (2000) Inference of population structure using multilocus genotype data. Genetics 155:945–959
- Pyšek P, Richardson D (2010) Invasive species, environmental change and management and health. Annu Rev Environ Resour 35:25–55
- Rius M, Darling JA (2014) How important is intraspecific genetic admixture to the success of colonising populations? Trends Ecol Evol 29:233–242
- Robert CP, Cornuet JM, Marin JM, Pillai NS (2011) Lack of confidence in approximate Bayesian computation model choice. Proc Natl Acad Sci USA 108:15112–15117
- Robertson A (1952) The effect of inbreeding on the variation due to recessive genes. Genetics 37:188–207
- Roman J, Darling JA (2007) Paradox lost: genetic diversity and the success of aquatic invasions. Trends Ecol Evol 22:454–464
- Roques A, Auger-Rozenberg MA, Blackburn TM, Garnas JR, Pyšek P, Rabitsch W, Richardson DM, Wingfield MJ, Liebhold AM, Duncan RP (2016) Temporal and interspecific variation in rates of spread for insect species invading Europe during the last 200 years. Biol Invasions. doi:10.1007/s10530-016-1080-y



- Roy HE, Lawson Handley LJ (2012) Networking: a community approach to invaders and their parasites. Funct Ecol 26:1238–1248
- Roy BA, Alexander HM, Davidson J, Campbell FT, Burdon JJ, Sniezko R, Brasier C (2014) Increasing forest loss worldwide from invasive pests requires new trade regulations. Front Ecol Environ 12:457–465
- Roy HE, Brown PMJ, Adriaens T, Berkvens N, Borges I, Clusella-Trullas S, De Clercq P, Comont RF, Eschen R, Estoup A, Evans EW, Facon B, Gardiner MM, Gil A, Grez AA, Guillemaud T, Haelewaters D, Herz A, Honek A, Howe AG, Hui C, Hutchison WD, Kenis M, Koch RL, Kulfan J, Lawson Handley L, Lombaert E, Loomans A, Losey J, Lukashuk AO, Maes D, Magro A, Murray KM, San Martin G, Martinkova Z, Minnaar IA, Nedved O, Orlova-Bienkowskaja MJ, Rabitsch W, Ravn HP, Rondoni G, Rorke SL, Ryndevich SK, Saethre MG, Sloggett JJ, Soares AO, Stals R, Tinsley MC, Vandereycken A, van Wielink P, Viglášová S, Zach P, Zakharov IA, Zaviezo T, Zhao Z (2016) The harlequin ladybird, Harmonia axyridis: global perspectives on invasion history and ecology. Biol Invasions. doi: 10.1007/s10530-016-1077-6
- Saccaggi DL, Karsten M, Robertson MP, Kumschick S, Somers MJ, Wilson JRU, Terblanche JS (2016) Methods and approaches for management of arthropod border incursions. Biol Invasions. doi:10.1007/s10530-016-1085-6
- Saccheri IJ, Nichols RA, Brakefield PM (2006) Morphological differentiation following experimental bottlenecks in the butterfly *Bicyclus anynana* (Nymphalidae). Biol J Linn Soc 89:107–115
- Sakai A, Allendorf F, Holt J, Lodge D, Molofsky J, Baughman S, Cabin R, Cohen J, Ellstrand N, McCauley D (2001) The population biology of invasive species. Annu Rev Ecol Syst 32:305–332
- Saltonstall K (2002) Cryptic invasion by a non-native genotype of the common reed, *Phragmites australis*, into North America. Proc Natl Acad Sci USA 99:2445–2449
- Santana Q, Coetzee M, Steenkamp E, Mlonyeni O, Hammond G, Wingfield M, Wingfield B (2009) Microsatellite discovery by deep sequencing of enriched genomic libraries. Biotechniques 46:217–223
- Santini A, Ghelardini L, De Pace C, Desprez-Loustau M-L, Capretti P, Chandelier A, Cech T, Chira D, Diamandis S, Gaitniekis T, Hantula J, Holdenrieder O, Jankovsky L, Jung T, Jurc D, Kirisits T, Kunca A, Lygis V, Malecka M, Marcais B, Schmitz S, Schumacher J, Solheim H, Solla A, Szabò I, Tsopelas P, Vannini A, Vettraino AM, Webber J, Woodward S, Stenlid J (2013) Biogeographical patterns and determinants of invasion by forest pathogens in Europe. New Phytol 197:238–250
- Scaduto DA, Garner SR, Leach EL, Thompson AGJ (2012) Genetic evidence for multiple invasions of the Eastern Subterranean Termite into Canada. Environ Entomol 1:1680–1686
- Shadmany M, Omar D, Muhamad R (2015) Biotype and insecticide resistance status of *Bemisia tabaci* populations from Peninsular Malaysia. J Appl Entomol 139:67–75
- Skoracka A, Kuczyński L, Szydło W, Rector B (2013) The wheat curl mite *Aceria tosichella* (Acari: Eriophyidae) is a complex of cryptic lineages with divergent host ranges:

- evidence from molecular and plant bioassay data. Biol J Linn Soc 109:165–180
- Skoracka A, Rector B, Kuczyński L, Szydło W, Hein G, French R (2014) Global spread of wheat curl mite by its most polyphagous and pestiferous lineages. Ann Appl Biol 165:222–235
- Slippers B, Wingfield MJ, Coutinho TA, Wingfield BD (2001)
 Population structure and possible origin of *Amylostereum*areolatum in South Africa. Plant Pathol 50:206–210
- Slippers B, Hurley BP, Wingfield MJ (2015) Sirex Woodwasp: a model for evolving management paradigms of invasive forest pests. Annu Rev Entomol 60:601–619
- Song H, Buhay JE, Whiting MF, Crandall KA (2008) Many species in one: DNA barcoding overestimates the number of species when nuclear mitochondrial pseudogenes are coamplified. Proc Natl Acad Sci USA 105:3486–13491
- Spellerberg IF, Sawyer JWD (1999) Ecological patterns and types of species distribution. In: Spellerberg IF, Sawyer JWD (eds) An introduction to applied biogeography. Cambridge University Press, Cambridge, pp 108–133
- Starks P (2003) Selection for uniformity: xenophobia and invasion success. Trends Ecol Evol 18:159–162
- Steiner WW (1977) Niche width and genetic variation in Hawaiian *Drosophila*. Am Nat 111:1037–1045
- Taerum SJ, Duong TA, de Beer ZW, Gillette N, Sun J-H, Owen DR, Wingfield MJ (2013) Large shift in symbiont assemblage in the invasive Red Turpentine Beetle. PLoS ONE 8:e78126
- Tanaka K, Murata K, Matsuura A (2015) Rapid evolution of an introduced insect *Ophraella communa* LeSage in new environments: temporal changes and geographical differences in photoperiodic response. Entomol Sci 18:104–112
- Tsutsui N, Suarez A, Grosberg R (2003) Genetic diversity, asymmetrical aggression, and recognition in a widespread invasive species. Proc Natl Acad Sci USA 100:1078–1083
- Turgeon J, Tayeh A, Facon B, Lombaert E, De Clercq P, Berkvens N, Lundgren JG, Estoup A (2011) Experimental evidence for the phenotypic impact of admixture between wild and biocontrol Asian ladybird (*Harmonia axyridis*) involved in the European invasion. J Evol Biol 24:1044–1052
- van Heerwaarden B, Willi Y, Kristensen TN, Hoffmann AA (2008) Population bottlenecks increase additive genetic variance but do not break a selection limit in rain forest *Drosophila*. Genetics 179:2135–2146
- Van Valen L (1965) Morphological variation and width of ecological niche. Am Nat 99:377–390
- Verhoeven KJF, Macel M, Wolfe LM, Biere A (2011) Population admixture, biological invasions and the balance between local adaptation and inbreeding depression. Proc R Soc Lond [Biol] 278:2–8
- Vernot B, Akey JM (2014) Resurrecting surviving Neandertal lineages from modern human genomes. Science 343:1017–1021
- Villablanca FX, Roderick GK, Palumbi SR (1998) Invasion genetics of the Mediterranean fruit fly: variation in multiple nuclear introns. Mol Ecol 7:547–560
- Vorburger C (2006) Temporal dynamics of genotypic diversity reveal strong clonal selection in the aphid *Myzus persicae*. J Evol Biol 19:97–107



- Wares J, Hughes A, Grosberg R (2005) Mechanisms that drive evolutionary change: insights from species introductions and invasions. In: Sax D, Stachowitz JJ, Gaines SD (eds) Species invasions: insights into ecology, evolution, and biogeography. Sinauer Associates, Sunderland, pp 229–257
- Wenger JA, Michel AP (2013) Implementing an evolutionary framework for understanding genetic relationships of phenotypically defined insect biotypes in the invasive soybean aphid (*Aphis glycines*). Evol Appl 6:1041–1053
- Werren JH, Baldo L, Clark ME (2008) Wolbachia: master manipulators of invertebrate biology. Nat Rev Microbiol 6:741–751
- Whitney KD, Gabler CA (2008) Rapid evolution in introduced species, 'invasive traits' and recipient communities: challenges for predicting invasive potential. Divers Distrib 14:569–580
- Willis JH, Orr HA (1993) Increased heritable variation following population bottlenecks: the role of dominance. Evolution 47:949–957
- Wilson JRU, Dormontt EE, Prentis PJ, Lowe AJ, Richardson DM (2009) Something in the way you move: dispersal pathways affect invasion success. Trends Ecol Evol 24:136–144

- Wingfield MJ, Garnas JR, Hajek A, Hurley BP, de Beer ZW, Taerum SJ (2016) Novel and co-evolved associations between insects and microorganisms as drivers of forest pestilence. Biol Invasions. doi:10.1007/s10530-016-1084-7
- Wooding AL, Wingfield MJ, Hurley BP, Garnas JR, de Groot P, Slippers B (2013) Lack of fidelity revealed in an insectfungal mutualism after invasion. Biol Lett 9:1–4
- Zenni RD, Bailey JK, Simberloff D (2014) Rapid evolution and range expansion of an invasive plant are driven by provenance–environment interactions. Ecol Lett 17:727–735
- Zepeda-Paulo FA, Simon JC, Ramirez CC, Fuentes-Contreras E, Margaritopoulos JT, Wilson ACC, Sorenson CE, Briones LM, Azevedo R, Ohashi DV, Lacroix C, Glais L, Figueroa CC (2010) The invasion route for an insect pest species: the tobacco aphid in the New World. Mol Ecol 19:4738–4752
- Zielke DE, Werner D, Schaffner F, Kampen H, Fonseca DM (2014) Unexpected patterns of admixture in German populations of *Aedes japonicus japonicus* (Diptera: Culicidae) underscore the importance of human intervention. PLoS ONE 9:e99093

